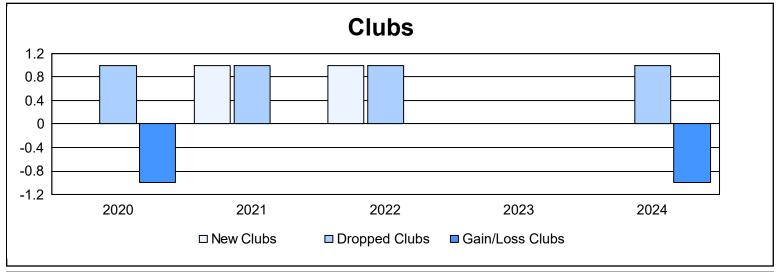
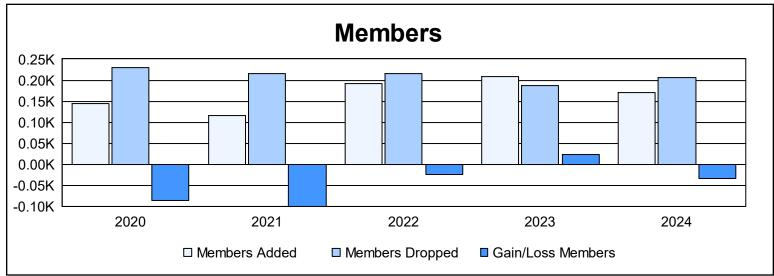
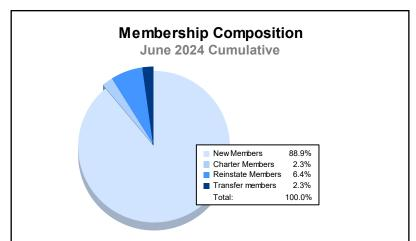
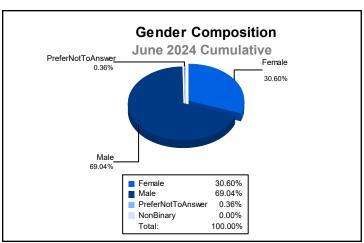
District 5M 7 As of June 2024 Cumulative

Year	New Clubs	Dropped Clubs	Gain/ Loss Clubs	New Members	Charter Members	Reinstate Members	Transfer Members	Total Member Added	Total Members Dropped	Gain/ Loss Members
2019-2020	0	1	-1	121	0	8	15	144	230	-86
2020-2021	1	1	0	81	17	14	3	115	215	-100
2021-2022	1	1	0	143	25	14	9	191	216	-25
2022-2023	0	0	0	181	0	17	11	209	186	23
2023-2024	0	1	-1	152	4	11	4	171	206	-35
Average	0	1	0	136	9	13	8	166	211	-45









MBR0065 Page 2 of 2 8/14/2024 5:23:44PM